


# Ambient T-Style Air Cleaner MXT5000

**Specifications and Technical Data** 

#### **TYPICAL APPLICATIONS:**

Ambient Capture of Process Dusts / Mists Generated in Manufacturing processes:

- Welding Smoke & Fumes
- · Grinding / Sanding / Polishing
- Metalworking / Composites
- Coolant / Oil Mist & Smoke
- Other Nuisance Dusts Generated in Industrial Processes



# **STANDARD FEATURES:**

- T-Shaped Design—Dual Inlet Each End with Single Center Exhaust
- 4" PLEATED PRE-FILTER
- BELT DRIVEN BLOWER
- ADJUSTABLE 4-WAY EXHAUST GRILLE
- QUIET OPERATION 70DBA AT 6' WITH SILENCER
- No Ducting Required
- CFM UP TO 5,400

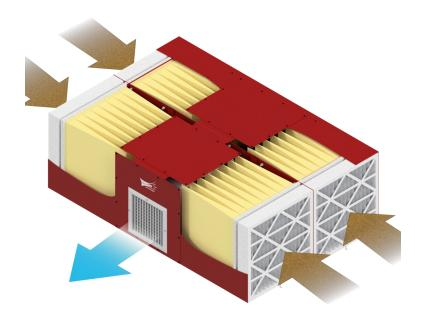
# **OPTIONS:**

- HORIZONTAL OR VERTICAL CABINET
- 0-5" MAGNEHELIC GAUGE
- MERV 8 SCRIM PRE-FILTER ADDITIONAL "FILTER-SAVER" OPTION
- SILENCER
- MULTIPLE MOUNTING OPTIONS AVAILABLE
  - 1) EYEBOLTS
  - 2) C-CHANNEL
  - 3) WALL MOUNT—VERTICAL CONFIGURATION ONLY
  - 4) FLOOR STAND—VERTICAL CONFIGURATION ONLY

# **HOW IT WORKS:**

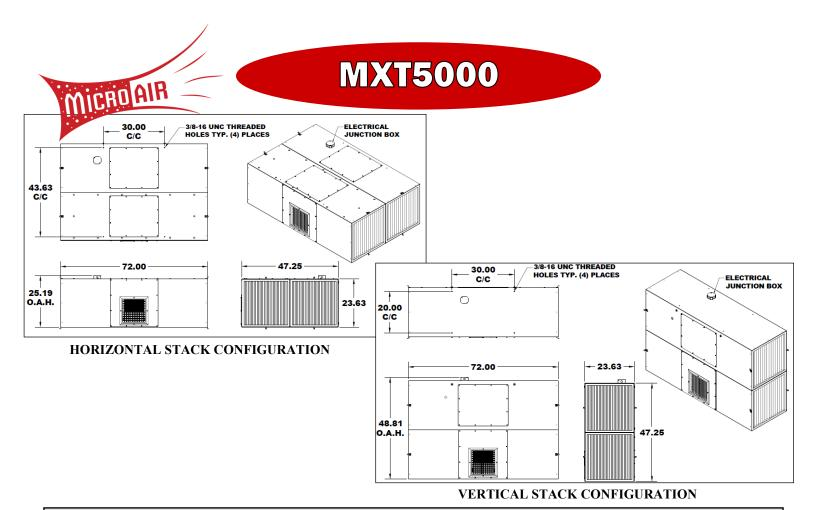
Contaminated air is drawn in from each end of the collector, and passes through the pleated pre-filters, effectively removing the larger particulate from the airstream.

Next the air passes through the primary filtration system, 8 pocket bag filters, where the smaller particles of airborne impurities are captured. Clean, pollution-free air is then discharged out the center exhaust grille providing a *Breathe Easy*, safe, work environment.



L3037-12/21

Toll-Free: 866-566-4276 Phone: 316-946-5875 Fax: 316-219-2995



# **MXT5000 SPECIFICATIONS:**

# **OVERALL DIMENSIONS:**

25" H X 48" W X 72" L HORIZONTAL CONFIG.

49" H X 24" W X 72" L VERTICAL CONFIG.

24" H X 72" W X 72" L W / SILENCER—HORIZONTAL CONFIG.

49" H X 48" W X 72" L W / SILENCER—VERTICAL CONFIG.

#### **WEIGHT:**

\*350 LBS ACTUAL WEIGHT

\*400 LBS SHIPPING WEIGHT

\*WEIGHT VARIES DEPENDING UPON

**OPTIONS SELECTED** 

#### CABINET:

HEAVY DUTY 17 GA. WELDED GALVANEAL STEEL W/EXTERIOR SURFACES GROUND SMOOTH

OPTIONS FOR HORIZONTAL OR VERTICAL CONFIGURATION

#### FINISH:

INDUSTRIAL GRADE TEXTURED BAKED CRIMSON RED ENAMEL PAINT—INSIDE AND OUT

#### **FILTRATION OPTIONS:**

FOUR EA. MERV 15, 24" X 24" X 22" 95% BAG FILTERS FOUR EA. MERV 15, 24" X 24" X 22" 55% BAG FILTERS

## **PREFILTER**

FOUR EA. 24" X 24" X 4" PLEATED PREFILTER (STD.) TWO EA. MERV 8 SCRIM PRE-FILTER (OPTIONAL)

#### **FILTER ACCESS:**

FRONT LOAD, EACH END FOR EASY ACCESS

#### **NOISE LEVEL:**

78 dBA AT 6' AWAY FROM UNIT 70 dBA AT 6' AWAY FROM UNIT WITH SILENCER

#### **INLET / EXHAUST:**

T-STYLE INTAKE AT EACH END / EXHAUST CENTER THROUGH 4 WAY ADJUSTABLE GRILLE

#### MOTOR:

3 HP, 1740 RPM, TEFC

## **BLOWER:**

12-9 BELT DRIVEN

#### **INPUT VOLTAGE:**

208-230/460 VAC, 60 Hz, 3-pHASE

#### **MAX CURRENT:**

8.9-8.6 / 4.3 AMP

#### AIR FLOW:

UP TO 5,400 CFM

# FILTER CHANGE INDICATOR (OPTIONAL):

0-5", MAGNEHELIC GAUGE

# **MOUNTING OPTIONS:**

EYEBOLTS, C-CHANNEL, WALL MOUNT-(VERTICAL ONLY), FLOOR STAND-(VERTICAL ONLY)

SPECIFICATIONS SUBJECT TO CHANGE WITHOUT NOTICE

L3037-12/21

Page 2