

BREATHE EASY...Solutions for Clean, Safe Air

TYPICAL APPLICATIONS:

SOURCE CAPTURE OF:

- **OM6000 Specifications and Technical Data**
- **OIL / MACHINING MIST**
- WELD SMOKE AND FUMES
- DRY DUSTS
- ODORS AND VAPORS

STANDARD FEATURES:

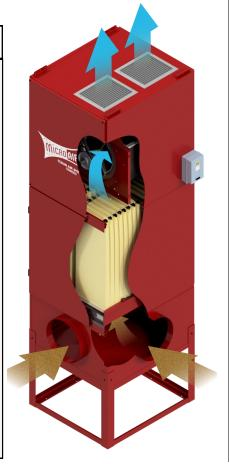
- 6,000 CFM NOMINAL
- UP TO FOUR-STAGE FILTRATION
- SIDE LOAD, EASY FILTER ACCESS
- CAM-LOCK POSITIVE FILTER SEALING
- HEAVY DUTY BLOWER
- POSITIVE SEALING CABINET

OPTIONS:

- FLOOR STAND
- CEILING MOUNT OPTION
- HIGH EFFICIENCY MIST-X PREFILTER
- HEPA AFTERFILTER
- MOTOR STARTER AND OVERLOAD PROTECTION
- START/STOP SWITCH

HOW IT WORKS:

Mist laden air flows through the inlet or inlets into the bottom plenum. The air then turns 90 degrees and goes upward through the four baffle impingers and then the four aluminum mesh prefilters. These filters remove most of the oil. Finally, the air goes through the four 95% oil mist bags. These special filters remove any remaining mist and smoke. The filters are lined with a special media that facilitates draining of the oil back into the plenum. Clean air is then discharged at the top of the unit providing Breathe Easy Clean, Safe Air to the facility.. Oil drains out the bottom of the plenum.



Optional High-Efficiency Mist-X Prefilter

Micro Air's Mist-X pre-filter, constructed of multiple v-shaped pockets, positioned in an offset arrangement, creates a vortex, causing the oil and mist to impinge into the chevron pockets.

This vortex action causes oil mist and smoke particles to impinge on the walls of the filter where they are then removed



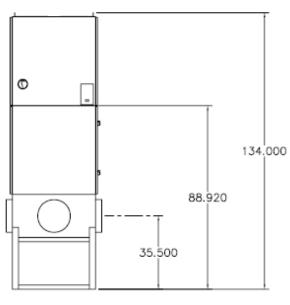
from the air stream and drained from the filter into the sump.

Toll-Free: 866-566-4276 Phone: 316-946-5875 Fax: 316-219-2995

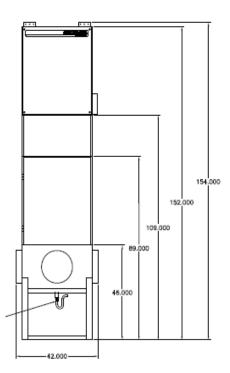


OM6000

36.00-







OM6000

OM6000 With HEPA AFTERFILTER

OM6000 SPECIFICATIONS:

OVERALL DIMENSIONS:

134" H X 36" W X 42" D WITH FLOOR STAND

154"" H X 36" W X 42" D WITH FLOOR STAND AND HEPA AFTERFILTER

WEIGHT:

*750 LBS ACTUAL WEIGHT

*825 LBS SHIPPING WEIGHT

*WEIGHT VARIES DEPENDING UPON OPTIONS SELECTED

CABINET:

HEAVY DUTY 14 GA. WELDED GALVANEAL STEEL W/EXTERIOR SURFACES GROUND SMOOTH

FINISH:

INDUSTRIAL GRADE TEXTURED BAKED CRIMSON RED ENAMEL PAINT—INSIDE AND OUT

PREFILTER OPTIONS:

FOUR EA, 16" X 20" X 2" ALUMINUM MESH PREFILTER FOUR EA. 16" X 20" X 2" BAFFLE TYPE OIL IMPINGER FILTERS FOUR EA. 16" X 20" X 4" PLEATED PREFILTER FOUR EA. 16" X 20" X 2" PLEATED PREFILTER FOUR EA. 16" X 20" X 3" MIST-X (CHEVRON) PREFILTER FOUR EA. 16" X 20" X 2" MAXI-GRID (PINK SCRIM) PREFILTER FOUR EA. 16" X 20" X 1" ALUMINUM MESH PREFILTER

PRIMARY FILTER OPTIONS:

FOUR EA. 16" X 20" X 36" 55% BAG FILTER FOUR EA. 16" X 20" X 36" 95% BAG FILTER FOUR EA. 16" X 20" X 36" 95% OIL MIST BAG FILTER

AFTERFILTER OPTIONS:

18" X 30" X 12" 99.97% DOP HEPA FILTER

FILTER ACCESS:

SIDE LOAD THROUGH HINGED DOOR FOR EASY ACCESS

CONTROLS:

WIRING EXTENDED THROUGH CABINET FOR EASY HOOK-UP BY ELECTRICIAN ON ALL 3-PHASE UNITS.

NOISE LEVEL:

77dBA @ 5" FROM EXHAUST

INLET / EXHAUST:

INLET AT BOTTOM OF UNIT THROUGH INLET PLENUM / EXHAUST OUT TOP OF UNIT

MOTOR :

7 1/2 HP, 208-230.460V, 60 HZ, 9-PHASE, TEFC MOTOR

BLOWER:

BELT DRIVEN, 15-11 FORWARD INCLINED BLOWER

DRIVE SYSTEM:

LOW, MEDIUM, OR HIGH STATIC PULLEY COMBINATIONS ARE AVAILABLE. CONSULT FACTORY

INPUT VOLTAGE OPTIONS:

7 1/2 HP

MAX CURRENT

7 1/2 HP, 230.460V 18.6 / 9.4 AMP

AIR VOLUME:

UP TO 6,000 CFM NOMINAL , DEPENDENT ON OPTIONS SELECTED. CONSULT FACTORY

FILTER CHANGE INDICATOR OPTIONS:

0-5" MAGNEHELIC GAUGE STD.

OIL DRAIN:

1" NPT PIPE COUPLING (FEMALE)

MOUNTING OPTIONS:

HEAVY DUTY CEILING MOUNTING BRACKETS FLOOR STAND SPECIFICATIONS SUBJECT TO CHANGE WITHOUT NOTICE

L2250-OM6000-12/21